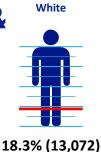


## **Cattaraugus County**

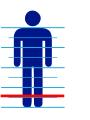
**Cattaraugus Community Action, Inc.** 

www.ccaction.org

## Race & **Poverty**

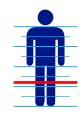


**African American** 



11.1% (97)

Hispanic/Latino



26.2% (321)

25 Jefferson Street Salamanca, NY 14779 716.945.1041

### **County Population:** 79.321

Population for whom poverty status is determined:

Overall

76,818

Population Under 18 17,745

Population 25 & Over 52,974

Population over 65 12,490

#### **Living In Poverty**

**Individuals** 

19.4% 14,871

Children (Under 18)

31.2% 5,545

Adults 25+

13.9% 7.365

Senior Citizens 65+

10.5% 1,315

# **Education** & Poverty

Adult Population 25+ - 52,974



#### **Educational Attainment**

**No Degree** 

12.1% (6,419) Total

29.5% (1,891) **Living in Poverty**  **High School** 

42.0% (22,249) Total

14.6% (3,249) **Living in Poverty**  **Associate** 

29.1% (15,415) Total

11.4% (1,763) **Living in Poverty**  **Bachelors or Higher** 

16.8% (8,891) Total

5.2% (462) **Living in Poverty** 



# Employment & Poverty

Unemployment

Median Income

\$30,420

**Living Wage for** 1 Adult, 1 Child Household

\$19.80

**Median Income** w/High School Diploma \$26,381

> FMR, 2 BR **Apartment**

**Hourly Wage for** \$12.73

# Health



13.3%

Unemployed 31.7%

Free/Reduced **Lunch Program** 

## Gender & Poverty **High School Diploma** Only



Median

**Income** 

\$33,225

Median Income

\$20,434

US Poverty Rate: 15.9% • NYS Poverty Rate: 15.9%

### Of Those Families with **Female Heads of Household**

and Children Present

45.6%

**Live in Poverty**